

Goat Project Record Book

Cloverbud - Ages 5 to 7 Years

Name:		
Address:		
4-H Club:		
4-H Leader:		
4-H Age (as of 1/1):	Years in 4-H Swine Project:	







NC State University and N.C. A&T State University commit themselves to positive action to secure equal opportunity regardless of race, color, national origin, religion, political beliefs, family and marital status, sex, age, veteran status, sexual identity, genetic information or disability. NC State, N.C. A&T, U.S. Department of Agriculture, and local governments cooperating.

Objectives of the 4-H Cloverbud Goat Project

- To gain experience caring for goats.
- To learn responsibility
- To explore goat breeds and feeds.
- To participate in group activities within a 4-H club
- To learn record keeping skills

Things to keep in mind about the Project:

- This project is for the child to explore and discover project areas.
- This project record book will be judged and placed in a 4-H activity. Cloverbud projects are not to be judged or placed in any 4-H activity.
- Participants are highly encouraged to participate at the show in a class appropriate to age group. Cloverbuds will participate in goat showmanship in the Cloverbud class.
- The responsibility of animal ownership should not lie solely with the child, but with the parents also.
- The safety of the child should be the primary concern of this project.

Rules of activity:

- Record keeping is from the date of receiving the animal until date of show.
- All project record book and activity books should be turned into the county4-H
 agent no later than the due date.
- All signatures must be obtained on the front of the record book.
- All work must be done by the submitting 4-H member. Plagiarism is not allowed.
 Project record books that appear to be plagiarized will be disqualified and ineligible for awards.
- Record books will be judged in their appropriate age categories based on neatness, creativity, involvement in project, and other factors.

Information on my Project Animal

Your (Goat is a (circle one): Doe Wether Ewe Buck	
2.	What is your breed of goat?	
3.	My goats name is:	
4.	My goat isyears old.	
5.	My goat likes to eat:	
6.	My goat starting weight was	
7.	My goat weight at show was	
8.	Total weight gain was	
	Draw a picture of your Goat	

Project Story

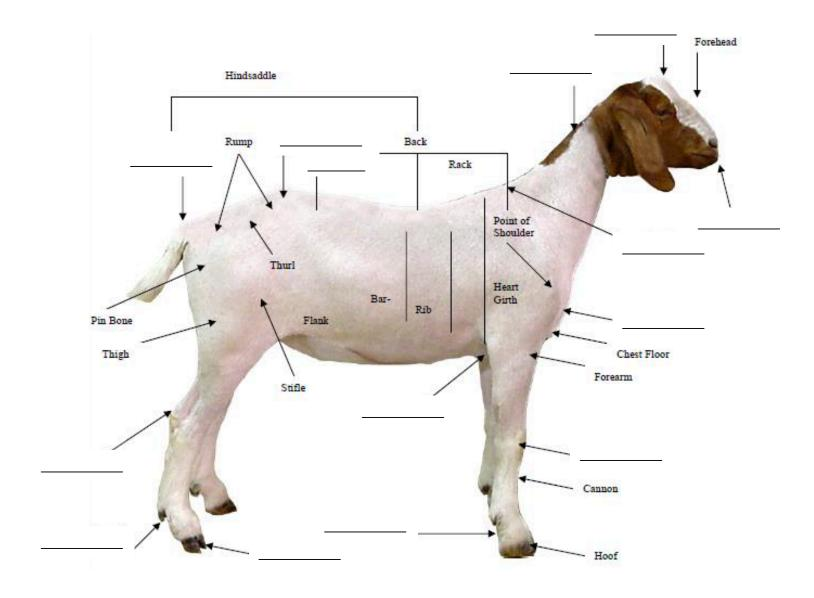
With the help of your leader, teen leader, parent or adult helper, answer the following questions about your project.

1110 11	ost importar	nt thing i is	earned wa	S.	
Thing	s I want to le	arn more	about are	:	
Thing	s I want to le	earn more	about are		
Thing	s I want to le	earn more	about are		
Thing	s I want to le	earn more	about are		
	s I want to le				

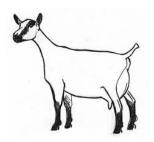
Part of a Goat

Use the words below to finish labeling the cuts of a goat.

Neck Poll Pin bone Loin Brisket Muzzle Elbow Knee Hock
Hip Tail head Withers Toe Pastern Dewclaw



Housing



- 1. What type of housing do you use? (check all that you use)
 - a. Outside
 - b. Shed
 - c. Barn
 - d. Other _____

Feeding

- 1. What kind of food does your sheep eat? (Check all that you feed)
 - a. Mixed feed
 - b. Fresh water
 - c. Grain
 - d. Vitamins
 - e. Hay
 - f. Other____
- 2. When is your sheep fed?
 - a. Morning
 - b. Noon
 - c. Afternoon
 - d. Evening

Other_____

Goat Facts

Complete the Goat facts

1.	Goats are	e commonly ra	aised for t	heir		or _	
2.	Goats are	e not grazers,	they are _			·	
3.	The most	important nu	utrient for	a goat	is		
4.	True or fa	alse: Goat mil	k is easier	to dige	st than co	ws milk	·
5.	Circle the	e names of tru	ue goat br	eeds			
Angus	Boer	LaMancha	Suffolk	Togge	enburg	Hampshire	Charolais
	Saanen	Nubian	Oberh	nasli	Alpine	Nigerian	Dwarf
6.	A baby g	goat is called a	a				_·
7.	When Is	set up my goa	it at show	its feet	are		

Goat Breeds

Identify the breeds of goats by drawing a line to each breed.









Pygmy

Kiko

Boer

Alpine

Saanen

Nigerian Dwarf

Mytonic Fainting










Glossary

- 1. Blanket- a cloth used to cover the body of a goat to keep it clean before a show
- 2. Clippers- a piece of equipment used to remove the hair from a goat's body
- 3. Collar- a chain or rope placed around a goats neck to help guide it and keep it under control
- 4. Grain concentrate- food for meat goats, made from a mixture of grain (corn and oats)
- 5. Hoof- a goats toenail
- 6. Hoof trimmer- equipment used to cut a goats hooves
- 7. Set-up- placing the goats feet correctly. Front feet straight down from shoulders and rear feet slightly back from the hips
- 8. Stand- a piece of equipment used to hold a goat still for grooming.
- 9. Kid- a baby goat under one year of age
- 10. Ruminant- an animal with a four chamber stomach that is able to eat grass
- 11. Wether- a male goat with its sexual organs removed.
- 12. Buck- A male goat
- 13. Doe- a female goat

Photos

A photo of each project animal is to be attached to this page



Fun Things To Do

These are things you and your child can do in this project. Discuss each activity with your child and make a check by the ones you decide to do.

Spend time planning your project
Color a picture of your animal
Make an species specific collage
Check out a few library books on your animal
Go to a show or fair to see how many different breeds you can identify
Watch your animal eat and describe how they eat
Visit a veterinarian's office
Practice showing
Take a video or pictures of you and your animal
Visit your local Cooperative Extension Service to pick up information on your animal
Visit a local farm
Show your animal in a show